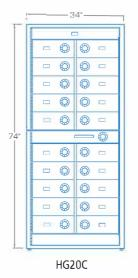
SOUTHWESTSOLUTIONSGROUP

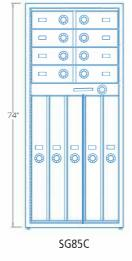
We Make Space & People Work Better Together

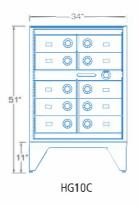




Your choice of hand gun, shot gun or combination lockers to satisfy the needs of all law enforcement agencies. All compartment doors are individually numbered and all shelves are lined with 1/8" neoprene. Lockers may be ordered with keyed or combination locks.









106

Single master door opens for inspection or removal of contents and is available with keyed or combination lock.

Handgun Lockers – to satisfy any lock-up needs in sally-port and other secure locations



- Seven standard sizes to choose from
- Available as flush or surface mount models
- Door openings 5 3/16" x 10 3/8"
- Welded construction

- 1/8" neoprene lining on shelves
- 1 1/2" trim surround on flush mount models
- Pre-drilled mounting holes c/w hardware
- Locks keyed to differ and master keyed

Model Number	Model Type	No. of Compartments		net Dime Height		Shipping Weight	Size of Width	f Wall Op Height	ening Depth
HGF 02V	FLUSH	2	13"	14 1/8"	6 1/2"	20 lbs	13 1/2"	14 1/2"	6 1/2"
HGF 03V	FLUSH	3	13"	20 1/8"	6 1/2"	27 lbs	13 1/2"	20 1/2"	6 1/2"
HGF 04V	FLUSH	4	13"	26 1/8"	6 1/2"	31 lbs	13 1/2"	26 1/2"	6 1/2"
HGF 04	FLUSH	4	25"	14 1/8"	6 1/2"	32 lbs	25 1/2"	14 1/2"	6 1/2"
HGF 06	FLUSH	6	25"	20 1/8"	6 1/2"	53 lbs	25 1/2"	20 1/2"	6 1/2"
HGF 08	FLUSH	8	25"	26 1/8"	6 1/2"	59 lbs	25 1/2"	26 1/2"	6 1/2"
HGF 10	FLUSH	10	25"	32 1/8"	6 1/2"	82 lbs	25 1/2"	32 1/2"	6 1/2"
HGS 02V	SURFACE	2	13"	14 1/8"	6 1/2"	17 lbs		N/A	
HGS 03V	SURFACE	3	13"	20 1/8"	6 1/2"	24 lbs		N/A	
HGS 04V	SURFACE	4	13"	26 1/8"	6 1/2"	28 lbs		N/A	
HGS 04	SURFACE	4	25"	14 1/8"	6 1/2"	29 lbs		N/A	
HGS 06	SURFACE	6	25"	20 1/8"	6 1/2"	49 lbs		N/A	
HGS 08	SURFACE	8	25"	26 1/8"	6 1/2"	55 lbs		N/A	
HGS 10	SURFACE	10	25"	32 1/8"	6 1/2"	78 lbs		N/A	