Millwork ... Metalwork It's about the intelligence!

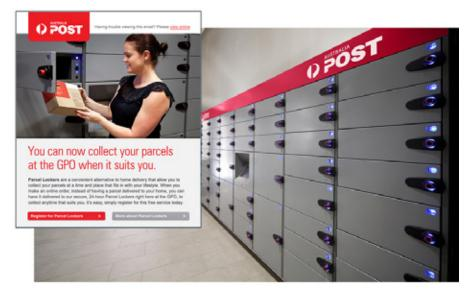






SOUTHWEST SOLUTION SGROUP

business organization systems www.southwestsolutions.com





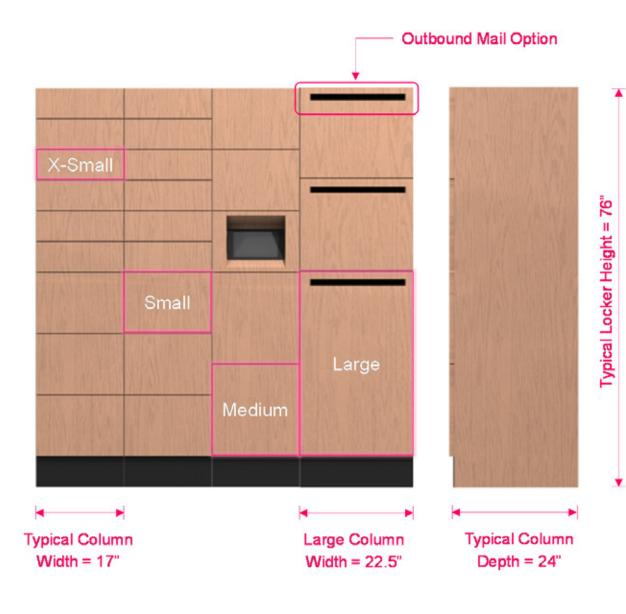




Toll Free 1-800-803-1083

TYPICAL LOCKER CONFIGURATION:

Toll Free 1-800-803-1083



INTERNAL LOCKER DIMENSIONS:

Locker Size	Internal Locker Dimension			Max # Lockers
	Height	Width	Depth	per Column
X-Small	5"	13.5"	22.5"	12
Small	10"	13.5"	22.5"	6
Medium	16.25"	13.5"	22.5"	4
Large	33.25"	22.5"	22.5"	2

NOTES:

- Lockers are provided in a modular column format
- Locker Banks comprise multiple columns and one end panel.
- To calculate Locker Bank width, sum all column widths and add 0.75" for the end panel
- Outbound Mail option also available
- Locker Banks can be customized to order in millwork or metalwork finishes



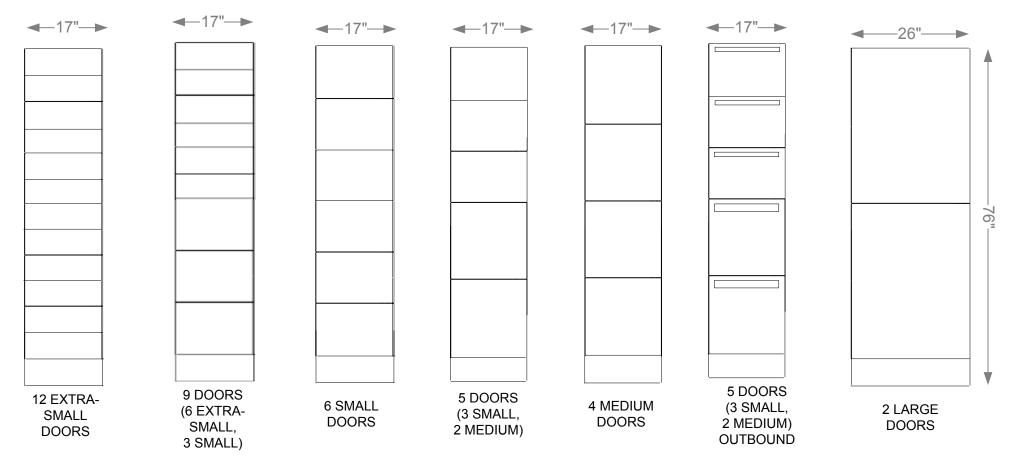
SOUTHWESTSOLUTIONSGROUP

business organization systems

www.southwestsolutions.com

PAD LOCKER DIMENSIONS

Toll Free 1-800-803-1083



LOCKER INTERNAL DIMENSIONS:

XS: 13.5" X 4.9" S: 13.5" X 10.5" M: 13.5" X 16.25" L: 22.5" X 33.25"

ALL LOCKERS INTERNAL DEPTH 22.5"

COLUMN EXTERNAL DIMENSIONS:

ALL EXCEPT 2-DOOR: 17" WIDE

2-DOOR: 26" WIDE

ALL 76" TALL ALL 24" DEEP



www.southwestsolutions.com

A LOCKER BANK CONSISTS OF MULTIPLE COLUMNS AND ONE END PANEL. TO CALCULATE BANK WIDTH, INCLUDE ALL COLUMN WIDTHS PLUS 0.75" FOR END PANEL.